

Attachment Folder

Late Attachments Item 8.5 Ordinary Meeting

Thursday, 18 January 2024

TABLE OF CONTENTS

ITEM SUBJECT PAGE NO

8.5 DECEMBER 2023 FINANCIAL PERFORMANCE REPORT


ATTACHMENT 1	DECEMBER 2023 FINANCIAL PERFORMANCE REPORT	5
ATTACHMENT 2	CAPITAL GRANT FUNDED PROJECT REPORT DECEMBER 2023	15

2023-24 BUDGET

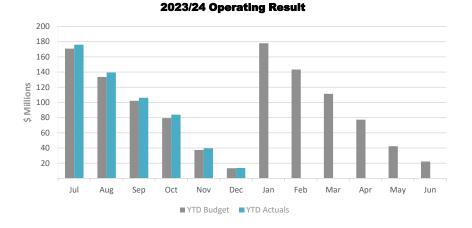
Financial Performance Report

December 2023





Statement of Income and Expenses

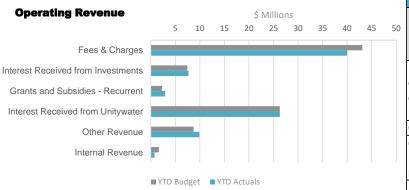


At the end of December 2023, Council has a positive operating result of \$15.4 million, which is \$841,000 above the current budget.

Statement of Income & Exp	Ann	ual		ΥT	D		Annual
	Original	Current	Current	Actuals	Variance	Variance	Forecast
	Budget	Budget	Budget	rotadio	V GINGINO O	Vananoo	Budget
	\$000	\$000	\$000	\$000	\$000	%	\$000
Operating Revenue							
General Rates	298,265	298,265	149,038	149,075	36	0.0%	298,265
Cleansing Charges	78,328	78,328	38,399	38,105	(295)	(0.8%)	78,32
Levies	28,756	30,352	15,157	15,667	510	3.4%	30,35
Fees and Charges	82,335	79,254	43,106	40,013	(3,092)	(7.2%)	79,254
Interest Received from Investments	13,850	15,350	7,425	7,674	249	3.4%	15,350
Operating Grants and Subsidies	14,977	18,537	2.262	2.870	608	26.9%	18,53
Operating Contributions	320	320	298	247	(52)	(17.4%)	320
Unitywater Participation	52,438	52,438	26.279	26.280	1	0.0%	52,438
Other Revenue	17,787	18,436	8,704	9,878	1,173	13.5%	18,436
Internal Sales/Recoveries	3,560	3,977	1,638	744	(895)	(54.6%)	3,97
Total Operating Revenue	590,615	595,258	292,307	290,552	(1,755)	(0.6%)	595,25
Operating Expenses							
Employee Costs	176,203	176,993	86,655	87,565	910	1.0%	176,993
Materials and Services	235,600	242,114	111,358	107,657	(3,701)	(3.3%)	242,114
Finance Costs	13,137	12,809	6,492	6,121	(371)	(5.7%)	12,809
Company Contributions	4,657	4,657	4,657	4,656	(0)	(0.0%)	4,65
Depreciation Expense	105,674	105,674	53,402	53,393	(9)	(0.0%)	105,674
Other Expenses	26,732	26,874	12,328	12,904	576	4.7%	26,874
Recurrent Capital Expenses	4,000	4,000	2,888	2,888	-	-	4,000
Total Operating Expenses	566,003	573,121	277,780	275,184	(2,596)	(0.9%)	573,121
Operating Result	24,612	22,137	14,527	15,368	841	5.8%	22,137
Capital Revenue							
Capital Grants and Subsidies	70,836	99,758	24,725	24,725	-	-	99,758
Capital Contributions - Cash	32,384	32,481	15,266	15,266	0	0.0%	32,481
Capital Contributions - Fixed Assets	82,820	82,820	2,027	2,027	(0)	(0.0%)	82,820
Total Capital Revenue	186,040	215,059	42,018	42,018	0	0.0%	215,05
Non-recurrent Expenses							
Profit/Loss on disposal, revaluation &							
impairment	-	-	-	942	942	-	
Movements in landfill and quarry provisions	2,982	2,982	1,491	1,491		-	2,98
Recurrent Capital Expenses - Prior Year				4,536	4.536	-	,
Assets Transferred to Third Parties	-	-	-	.,200	.,200	-	
Total Non-recurrent Expenses	2,982	2,982	1,491	6,968	5,478	367.4%	2,98
Net Result	207,671	234,215	55,055	50,418	(4,637)	(8.4%)	234,21

18 JANUARY 2024

Operating Result – December 2023



	Ann	ual		YT	D	
	Original Budget \$000s	Current Budget \$000s	Current Budget \$000s	Actuals \$000s	Variance \$000s	Variance %
Operating Revenue	590,615	595,258	292,307	290,552	(1,755)	(0.6%)
Operating Expenses	562,003	569,121	274,892	272,296	(2,596)	(0.9%)
Recurrent Capital Expenses	4,000	4,000	2,888	2,888	-	-
Operating Result	24,612	22,137	14,527	15,368	841	5.8%
Capital Revenue	186,040	215,059	42,018	42,018	0	0.0%
Recurrent Capital Expenses - Prior Year	-	-	-	4,536	4,536	
Non-recurrent Expenses	2,982	2,982	1,491	6,968	5,478	367.4%
Net Result	207,671	234,215	55,055	50,418	(4,637)	(8.4%

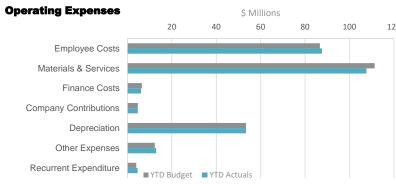
	Ann	ual		YT	D		Annual
	Original	Current	Current	Actuals	Variance	Variance	Forecast
	Budget	Budget	Budget				Budget
	\$000	\$000	\$000	\$000	\$000	%	\$000
Operating Revenue							
Fees and Charges	82,335	79,254	43,106	40,013	(3,092)	(7.2%)	79,25
Other Revenue	17,787	18,436	8,704	9,878	1,173	13.5%	18,43

As at 31 December 2023, \$290.6 million operating revenue had been achieved which is \$1.7 lower than budget.

Significant revenue variances:

- Fees and Charges Council's Holiday Parks revenue ahead of budget during the month. Plumbing applications, Caloundra Music Festival and Quarry Services fees are all below budget.
- Other Revenue Additional revenue received for environmental offsets and lease revenue for council owned properties is higher than budget

Operating Result – December 2023 (continued)



	Ann	ual				
	Original Budget \$000s	Current Budget \$000s	Current Budget \$000s	Actuals \$000s	Variance \$000s	Variance %
Operating Revenue	590,615	595,258	292,307	290,552	(1,755)	(0.6%
Operating Expenses	562,003	569,121	274,892	272,296	(2,596)	(0.9%
Recurrent Capital Expenses	4,000	4,000	2,888	2,888	-	
Operating Result	24,612	22,137	14,527	15,368	841	5.8%
Capital Revenue	186,040	215,059	42,018	42,018	0	0.0%
Recurrent Capital Expenses - Prior Year	-	-	-	4,536	4,536	
Non-recurrent Expenses	2,982	2,982	1,491	6,968	5,478	367.4%
Net Result	207,671	234,215	55,055	50,418	(4,637)	(8.4%

Substantial Expenditure Va	ariance f	or the P	eriod Er	nding De	cember	2023	
	Ann	ual		ΥT	D		Annual
	Original Budget	Current Budget	Current Budget	Actuals	Variance	Variance	Forecast Budget
	\$000	\$000	\$000	\$000	\$000	%	\$000
Operating Expenses							
Employee Costs	176,203	176,993	86,655	87,565	910	1.0%	176,993
Materials and Services	235,600	242,114	111,358	107,657	(3,701)	(3.3%)	242,114

As at 31 December 2023, \$275 million had been expended resulting in a variance of \$2.6 million (0.9%) lower than budget.

- Employee costs are over budget by \$910,000 (1.0%). With the largest impact being the unbudgeted signing bonus for the Enterprise Agreement of \$1.5 million. There will be a clearer understanding of the likely year end result at the end of January when annual leave impacts over the holiday period are known.
- Materials and Services Lower than expected contractor expenses have been realised throughout various areas in Council including quarry services, Caloundra Music Festival, Waste Management, and road maintenance services.

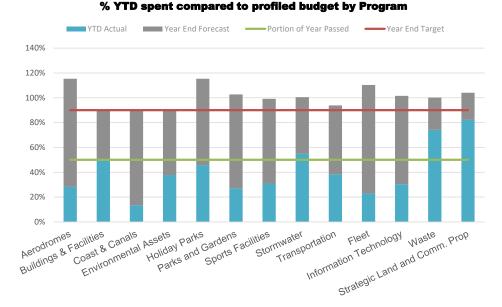
Capital Expenditure - December 2023



- During December Council adopted Budget Review 2 which slightly increased the Capital budget by \$658,000.
- On 31 December 2023, \$150 million (45%) of Council's
 \$332.6 million Capital Works Program had been financially expended.
- The Core Capital Program has progressed 38.3% of budget, an actual spend of \$65 million.
- Corporate Major Projects progressed 51.6%
- A range of significant projects will move further into full construction during early 2024 including
 - Caloundra Centre Activation Library
 - Honey Farm Road Sports and Recreation Precinct works
 - Stringybark Road Pedestrian and Cycle Bridge
 - Kawana Aquatic Centre Staged works

	Ann	ual	ΥT	D	Year	End
	Original Budget \$000s	Current Budget \$000s	Actuals \$000s	% of FY Budget Spent	Forecast Year End Actual	Forecast Year End Variance to Budget
Core Capital Works Program						
Aerodromes	845	995	281	28.2%	1,304	30
Buildings and Facilities	31,331	20,905	10,478	50.1%	18,751	(2,154
Coast and Canals	2,087	6,267	841	13.4%	5,639	(62
Environmental Assets	3,497	3,857	1,457	37.8%	3,450	(40
Minor Works	5,020	5,814	1,553	26.7%	4,492	(1,32
Holiday Parks	2,556	1,643	752	45.8%	1,895	25
Parks and Gardens	12,176	11,914	3,328	27.9%	12,644	73
Sports Facilities	19,438	11,021	3,279	29.8%	10,525	(49
Quarries	-	-	41	-	41	۷
Stormwater	15,515	11,230	6,150	54.8%	11,289	Ę
Transportation	87,862	95,963	36,785	38.3%	90,031	(5,93
Total SCC Core Capital Program	180,328	169,609	64,943	38.3%	160,061	(9,54
Disaster Recovery Funding Arrangements	40,089	41,553	5,230	12.6%	39,015	(2,53
Fleet	5,242	4,000	914	22.8%	4,414	4
Information Technology	10,000	9,631	2,920	30.3%	9,779	14
Waste	25,203	49,503	36,745	74.2%	49,616	11
Corporate Major Projects	32,975	28,007	14,466	51.6%	23,131	(4,87
Strategic Land and Commercial Properties	36,880	30,075	24,713	82.2%	31,290	1,2
Maroochydore City Centre	-	275	34	12.4%	28	(24
Sunshine Coast Airport Runway	-	-	26	-	1,521	1,52
Total Other Capital Program	150,389	163,044	85,048	52.2%	158,796	(4,24

Capital Expenditure – December 2023 (continued)



Coast and Canals

- \$2.5 million budget for Charles Clarke Park works to start February 2024
- \$1.6 million budget for Outrigger Boat Ramp works started September 2023, progressed 45%

Building and Facilities

 \$20.9 million budget including community and corporate facilities is well progressed at 50%, with a spend of \$10.5 million

Fleet

• \$5.9 million of orders have been placed for delivery throughout the 2023-24 financial year with \$914,000 of fleet so far received.

Stormwater

Council's \$7.3 million stormwater management subprogram has progressed significantly to 81%

Strategic Land and Commercial Properties

 Acquisitions and negotiations for land associated with Council's trunk road infrastructure and open space requirements will continue through the new financial year, currently 82% expensed

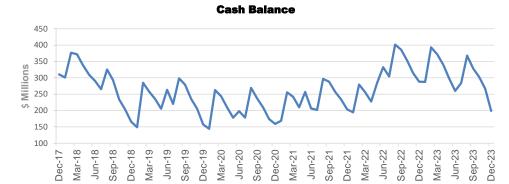
Transportation

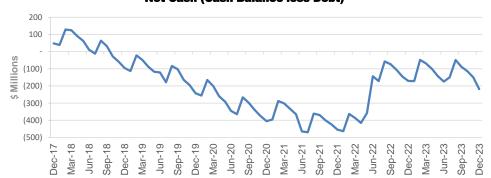
- Council's \$25 million road resurfacing and rehabilitation program has progressed 55% with a spend of \$14 million
- Council's \$9.8 million Unsealed Road Upgrades program has progressed 69% with a spend of \$6.7 million
- Council's \$1.2 million bus stop program has progressed 45% with a spend of \$539,000
- Pedestrian and Cycling Enabling Facilities has progressed 47% with a spend of \$1.8 million

Waste

 Construction is complete and the new Material Resource Facility (MRF) became operational at the Nambour Waste Precinct

Cash Flows and Balance Sheet





Cash and Balance Sheet	2023-24
	Current Budget \$000s
CASH FLOWS	
Opening Cash	260,120
Net Cash Inflow/(Outflows) from:	
Operating Activities	85,682
Investing Activities	(144,892)
Financing Activities	4,457
Net Increase/(decrease) in Cash Held	(54,753)
Cash at year end	205,367
BALANCE SHEET	
Current Assets	279,734
Non Current Assets	7,332,142
Total Assets	7,611,876
Current Liabilities	178,915
Non Current Liabilities	509,749
Total Liabilities	688,664
Net Community Assets/Total Community Equity	6,923,212

- Council's cash at 31 December 2023 is \$200.8 million
- Council's debt at 31 December 2023 is \$425 million

Mar-22 Net Cash Balance less Dept)

Debt

Sunshine Coast Council's debt program is governed by the 2023/24 Debt Policy, which was adopted with the Original Budget adoption on 22 June 2023.

New borrowings are undertaken in accordance with the Queensland Treasury Corporation Guidelines, the Statutory Bodies Financial Arrangements Act 1982 and Section 192 of the Local Government Regulation 2012.

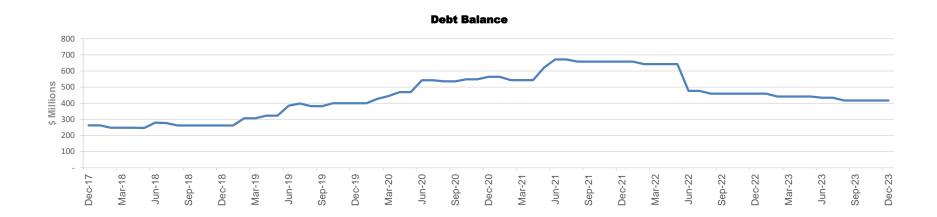
Council's anticipated borrowings for the 2023-24 financial year are forecast at \$28.5 million and relate to:

- \$26.6 million for Waste
- \$1.9 million for Holiday Parks

Council's current debt as at 31 December 2023 is \$425 million.

Debt - 2023/24				
	Opening Balance	Debt Redemption	New Borrowings	Closing Balance
	\$000	\$000	\$000	\$000
Sunshine Coast Council Core	335,286	18,103	28,542	345,724
Maroochydore City Centre	106,481	6,042	-	100,439
Total	441,767	24,145	28,542	446,164

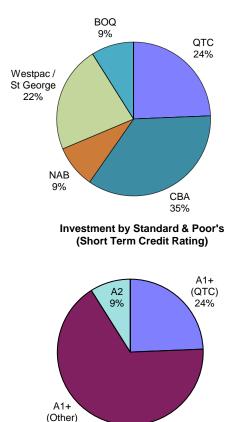
Table 1: 2023/24 Adopted Debt Balance



Sunshine Coast Regional Council

Investment Performance

Investment per financial institution (%)



Investment Performa	ance - Decerr	ber 2023			
Liquidity as at:	;	31/12/2023	Term deposits matu	ring:	
	\$'000's		-	\$'000's	Count
At-call accounts			within 30 days	30,000	3
QTC + CBA (excl. trust)	80,823	36.19%	30-59 days	60,000	5
			60-89 days	20,000	2
Maturities within 7 days	-	0.00%	90-179 days	10,000	1
Total at-call	80,823	36.19%	180-364 days	-	-
Investment Policy Target		10.00%	1 year - 3 years	-	-
			Total	120,000	11

INVESTMENT SUMMARY	(including Trust)	as at:					Investment	Policy
	31/12/202	3	30/09/20	23	31/12/20	22	Individual Limit	Group Limits
A1+ (QTC)	54,395	24%	83,831	23%	116,765	39%	100%	100%
A1+ (Other)	148,927	67%	228,907	63%	155,173	51%	40%	100%
A1	-	0%	30,000	8%	10,000	3%	30%	50%
A2	20,000	9%	20,000	6%	20,000	7%	30%	45%
A3	-	0%	-	0%	-	0%	5%	10%
Total Funds	223,322		362,737		301,938			
FUND SUMMARY								
General Funds	200,823		341,382		290,055			
Trust Funds	22,500		21,355		11,883			
Total Funds	223,322		362,737		301,938			

• All investment parameters remain within the guidelines established by the Investment Policy.

• For the month ending 31 December 2023 Council had \$200.8 million cash (excluding Trust Fund), with an average interest rate of 5.00%, being 0.57% above benchmark. This is compared to the same period last year with \$290 million cash (excluding Trust Fund) with an average interest rate of 3.7%, being 0.75% above benchmark.

• The benchmark used to measure performance of cash funds is Bloomberg AusBond Bank Bill index (BAUBIL).

Sunshine Coast Regional Council

67%



							cial Year Gr	
	Description	Division		Suburb	Estimated Construction Start Month	Construction Completed Month	TOTAL Grant Revenue \$'000	Project Expenditure date \$'000
edera	al Government						*****	\$301,076
1	Roads to Recovery Program						(\$99,758)	\$150,026
	Local Road and Community Infrastructure Grant Funding - Round 2 - Agreement	end date 30 Jun	ne 2022	2			(\$400)	\$429
2	H3799 - LRCIP2 - Zgrajewski Road Gravel Road Upgrade	Division	09	Yandina Creek	January 2022	November 2022	(\$400)	\$429
3	Local Road and Community Infrastructure Grant Funding - Round 3 - Agreement H5465 - LRCIP3 Lake Weyba Foreshore Trail Upgrade		ne 2023				(\$770)	\$236
4	K2732 - LRCIP3 WOR LED Streetlighting Upgrades	Whole of Co		Lake Weyba		June 2024	(\$370)	\$56
		111010 01 00	Junon			duno 2024	(\$400)	\$100
	Black Summer Bushfire Recover Grants Program						(\$400)	\$180
5	K3402 - Nambour Showgrounds PA System	Division	10	Nambour			(\$400)	\$180
	Network Constant Front						(6.400)	\$180
6	Urban Congestion Fund H3747 - Mooloolaba Transport Corridor - D and C	Division	04	Mooloolaba		November 2023	(\$400)	
		Division	0.1	mooloolaba			(\$400)	\$180
7	Recycling Modernisation Fund						(\$99,758)	\$150,026
	-						*****	
tate	Government						шппп	\$156,662
8	Disaster Recovery Funding Arrangements						(\$99,758)	\$150,026
	Blackspot Funding						(\$2,802)	\$180
9 10	K3443 - Blackspot Old Gympie Road Beerwah to Landsborough		01	Beerwah			(\$66)	\$5
10	K3444 - Blackspot Ilkley Road Ilkley - Hazard Signage and Delineation Upgrade K3445 - Blackspot Brisbane Road Mooloolaba - Signal Upgrade		05	likley Mooloolaba	February 2024	March 2024	(\$258)	\$
12	K4894 - Blackspot - Beerburrum Street and Cooroy		04	Dicky Beach	March 2024	July 2024	(\$77)	\$1
13	K4895 - BlackSpot - Old Gympie Road		01	Beerwah	May 2024	June 2024	(\$1,305) (\$1,000)	\$91
14	K2085 - BlackSpot Edmund Street and William Street Intersection	Division	02	Shelly Beach			(\$97)	\$79
	Local Government Alliance						(\$11)	\$0
15	B1514 - TMR Local Government Alliance	Whole of Co	ouncil				(\$11)	\$0
	2022-24 Local Government Grants and Subsidies Program						(\$686)	\$667
16	H5637 - Caloundra Headland Coastal Pathway	Division	02	Kings Beach	May 2023	July 2024	(\$686)	\$667
17	Queensland Transport MOU H8786 - Design and Permits Outrigger Boat Ramp	Division	04	Minyama			(\$1,620)	\$71
	rioroo - Design and rennits Outligger Doarreamp	Division	04	wiiriyama			(\$1,620)	\$71
	Queensland Transport Cycle Network Program						(\$2,819)	\$105
18	H3839 - LGIP Stringybark Rd Footbridge-Pathway	Division	07	Sippy Downs		December 2023	(00.000)	\$47
				Sippy Downs	September 2023		(\$2,800)	
19	H4851 - LGIP Ballinger Rd Active Transport Link		07	Buderim	September 2023		(\$2,800) (\$19)	\$58
19	H4851 - LGIP Ballinger Rd Active Transport Link		07		September 2023		(\$19)	
	H4851 - LGIP Ballinger Rd Active Transport Link Community Recreational Assets Recovery Resilience Program	Division	07	Buderim	September 2023		(\$19) (\$750)	\$428
19 20 21	H4851 - LGIP Ballinger Rd Active Transport Link	Division			September 2023		(\$19) (\$750) (\$297)	\$428
20	H4851 - LGIP Ballinger Rd Active Transport Link Community Recreational Assets Recovery Resilience Program H1977 - CRARRP - Maroochy Multi-Sports Development	Division Division Division	07	Buderim Maroochydore	September 2023	September 2023	(\$19) (\$750) (\$297) (\$40)	\$428 \$73 \$1
20 21	H4851 - LGIP Ballinger Rd Active Transport Link Community Recreational Assets Recovery Resilience Program H1977 - CRARRP - Maroochy Multi-Sports Development K4238 - CRARRP - Maroochydore Regional Football	Division Division Division Division	07 07	Buderim Maroochydore Kunda Park		September 2023	(\$19) (\$750) (\$297)	\$428 \$73 \$1 \$42
20 21 22	H4851 - LGIP Ballinger Rd Active Transport Link Community Recreational Assets Recovery Resilience Program H1977 - CRARPP - Maroochy Multi-Sports Development K4238 - CRARPP - Maroochydore Regional Football K4240 - CRARPP - Suncoast Hinterland BMX Club	Division Division Division Division Division	07 07 05	Buderim Maroochydore Kunda Park Landsborough		September 2023	(\$19) (\$750) (\$297) (\$40) (\$81)	\$428 \$73 \$1 \$42 \$313
20 21 22 23 24	H4851 - LGIP Ballinger Rd Active Transport Link Community Recreational Assets Recovery Resilience Program H1977 - CRARRP - Maroochy Multi-Sports Development K4238 - CRARRP - Maroochydore Regional Football K4240 - CRARRP - Suncoast Hinterfand BMX Club K4243 - CRARRP - Sugar Bag Eastern Trail Repairs K4244 - CRARRP - Parklands Conservation Park Trails Restoration	Division Division Division Division Division	07 07 05 02	Buderim Maroochydore Kunda Park Landsborough Caloundra West		September 2023	(\$19) (\$750) (\$297) (\$40) (\$81) (\$279) (\$52)	\$428 \$73 \$1 \$42 \$313
20 21 22 23	H4851 - LGIP Ballinger Rd Active Transport Link Community Recreational Assets Recovery Resilience Program H1977 - CRARP - Maroochy Multi-Sports Development K4238 - CRARPP - Maroochydoro Regional Football K4240 - CRARPP - Supcosat Hinterland BMX Club K4243 - CRARP - Sugar Bag Eastern Trail Repairs	Division Division Division Division Division	07 07 05 02	Buderim Maroochydore Kunda Park Landsborough Caloundra West		September 2023	(\$19) (\$750) (\$297) (\$40) (\$81) (\$279)	\$428 \$73 \$1 \$42 \$313
20 21 22 23 24	H4851 - LGIP Ballinger Rd Active Transport Link Community Recreational Assets Recovery Resilience Program H1977 - CRARRP - Maroochy Multi-Sports Development K4238 - CRARRP - Maroochydore Regional Football K4240 - CRARRP - Suncoast Hinterfand BMX Club K4243 - CRARRP - Sugar Bag Eastern Trail Repairs K4244 - CRARRP - Parklands Conservation Park Trails Restoration	Division Division Division Division Division	07 07 05 02	Buderim Maroochydore Kunda Park Landsborough Caloundra West		September 2023	(\$19) (\$750) (\$297) (\$40) (\$81) (\$279) (\$52)	\$428 \$73 \$1 \$42 \$313
20 21 22 23 24 25	H4851 - LGIP Ballinger Rd Active Transport Link Community Recreational Assets Recovery Resilience Program H1977 - CRARP - Maroochy Multi-Sports Development K4238 - CRARP - Maroochydore Regional Football K4240 - CRARP - Suncoast Hinterland BMX Club K4243 - CRARP - Sugar Bag Eastern Trail Repairs K4244 - CRARP - Parklands Conservation Park Trails Restoration Passenger Transport Accessible Infrastructure Program	Division Division Division Division Division	07 07 05 02	Buderim Maroochydore Kunda Park Landsborough Caloundra West		September 2023	(\$19) (\$297) (\$40) (\$81) (\$279) (\$52) (\$530)	\$428 \$73 \$1 \$42 \$313 \$0
20 21 22 23 24 25	H4851 - LGIP Ballinger Rd Active Transport Link Community Recreational Assets Recovery Resilience Program H1977 - CRARRP - Maroochy Multi-Sports Development K4238 - CRARRP - Maroochydore Regional Football K4240 - CRARRP - Sugar Bag Eastern Trail Repairs K4244 - CRARRP - Parklands Conservation Park Trails Restoration Passenger Transport Accessible Infrastructure Program Passenger Transport Infrastructure Investment Program	Division Division Division Division Division	07 07 05 02	Buderim Maroochydore Kunda Park Landsborough Caloundra West		September 2023	(\$19) (\$297) (\$40) (\$279) (\$52) (\$52) (\$330) (\$250) (\$250)	\$428 \$73 \$11 \$42 \$313 \$0 \$00 \$576
20 21 22 23 24 25 26	H4851 - LGIP Ballinger Rd Active Transport Link Community Recreational Assets Recovery Resilience Program H1977 - CRARRP - Maroochy Multi-Sports Development K4238 - CRARRP - Maroochydore Regional Football K4240 - CRARRP - Suncoast Hinterland BMX Club K4243 - CRARRP - Sugar Bag Eastern Trail Repairs K4244 - CRARRP - Parklands Conservation Park Trails Restoration Passenger Transport Accessible Infrastructure Program Passenger Transport Infrastructure Investment Program Minor Infrastructure Program	Division Division Division Division Division Division	07 07 05 02 09	Buderim Maroochydore Kunda Park Landsborough Caloundra West Bil Bil		September 2023	(\$19) (\$750) (\$297) (\$40) (\$81) (\$279) (\$52) (\$330) (\$250)	\$422 \$73 \$12 \$313 \$02 \$313 \$02 \$675 \$675
20 21 22 23 24 25 26 27	H4851 - LGIP Ballinger Rd Active Transport Link Community Recreational Assets Recovery Resilience Program H1977 - CRARRP - Maroochy Multi-Sports Development K4238 - CRARRP - Maroochydore Regional Football K4240 - CRARRP - Suncoast Hinterland BMX Club K4243 - CRARRP - Sugar Bag Eastern Trail Repairs K4244 - CRARRP - Parklands Conservation Park Trails Restoration Passenger Transport Accessible Infrastructure Program Passenger Transport Infrastructure Investment Program Minor Infrastructure Program K3519 - Nambour Yandina United Football Club change rooms designs K4113 - Lons-Norrie Job Park, Coolum Upgrades	Division Division Division Division Division Division	07 07 05 02 09	Buderim Maroochydore Kunda Park Landsborough Caloundra West Bil Bil Bil Bil		September 2023	(\$19) (\$750) (\$237) (\$40) (\$279) (\$52) (\$52) (\$530) (\$550) (\$590) \$0	\$422 \$73 \$13 \$42 \$313 \$0 \$ \$ \$ \$ \$ \$ \$ \$ \$ \$ \$ \$ \$ \$ \$ \$ \$ \$
20 21 22 23 24 25 26 27 28	H4851 - LGIP Ballinger Rd Active Transport Link Community Recreational Assets Recovery Resilience Program H1977 - CRARPP - Maroochy Multi-Sports Development K4238 - CRARPP - Maroochydore Regional Football K4240 - CRARPP - Suncoast Hinterland BMX Club K4243 - CRARP - Sugar Bag Eastern Trail Repairs K4244 - CRARPP - Parklands Conservation Park Trails Restoration Passenger Transport Accessible Infrastructure Program Minor Infrastructure Program K5519 - Nambour Yandina United Football Club change rooms designs K4113 - Lions-Norrie Job Park, Coolum Upgrades School Transport Infrastructure Program	Division Division Division Division Division Division	07 07 05 02 09 09 10 09	Buderim Maroochydore Kunda Park Landsborough Caloundra West Bil Bil Yandina Coolum Beach	September 2023		(\$19) (\$750) (\$277) (\$40) (\$279) (\$279) (\$279) (\$250) (\$250) (\$250) (\$250) (\$590) (\$590) (\$590) (\$590)	\$428 \$73 \$1 \$42 \$313 \$0 \$675 \$675 \$352
20 21 22 23 24 25 26 27 28	H4851 - LGiP Ballinger Rd Active Transport Link Community Recreational Assets Recovery Resilience Program H1977 - CRARP - Maroochy Multi-Sports Development K4238 - GRARP - Maroochy Multi-Sports Development K4238 - CRARP - Maroochydore Regional Football K4240 - CRARP - Sugar Bag Eastern Trail Repairs K4243 - CRARP - Parklands Conservation Park Trails Restoration Passenger Transport Accessible Infrastructure Program Minor Infrastructure Program K5519 - Nambour Yandina United Football Club change rooms designs K4113 - Lons-Norrie Job Park, Coolum Upgrades School Transport Infrastructure Program K4380 - STIP - Chancellor State Colege - Columbia Street	Division Division Division Division Division Division Division Division	07 07 05 02 09 09 10 10 09	Buderim Maroochydore Kunda Park Landsborough Caloundra West Bil Bil Bil Bil Yandina Coolum Beach Sippy Downs		September 2023	(\$19) (\$297) (\$40) (\$21) (\$279) (\$279) (\$279) (\$330) (\$590) (\$590) \$0 (\$590) (\$590) (\$590) (\$590) (\$300)	\$428 \$73 \$11 \$424 \$313 \$0 \$575 \$352 \$352 \$320
20 21 22 23 24 25 26 27 28 29 30	H4851 - LGiP Ballinger Rd Active Transport Link Community Recreational Assets Recovery Resilience Program H1977 - CRARRP - Maroochy Multi-Sports Development K4238 - CRARRP - Maroochy Multi-Sports Development K4240 - CRARRP - Maroochydore Regional Football K4240 - CRARRP - Sugar Bag Eastern Trail Repairs K4241 - CRARRP - Parklands Conservation Park Trails Restoration Passenger Transport Accessible Infrastructure Program Minor Infrastructure Program K3519 - Nambour Yandina United Football Club change rooms designs K4113 - Lions-Norrie Job Park, Coolum Upgrades School Transport Infrastructure Program K4380 - STIP - Chancellor State College - Columbia Street K4382 - STIP - Currimundi State School Buderim	Division	07 07 05 02 09 09 10 09	Buderim Maroochydore Kunda Park Landsborough Caloundra West Bil Bil Yandina Coolum Beach Sippy Downs Battery Hill	September 2023	February 2024	(\$19) (\$297) (\$40) (\$217) (\$279) (\$229) (\$229) (\$230) (\$230) (\$250) (\$250) (\$260) (\$260) (\$200) (\$200) (\$253)	\$428 \$73 \$42 \$313 \$0 \$075 \$675 \$355 \$355 \$355 \$355 \$355 \$355 \$355 \$3
20 21 22 23 24 25 26 26 27 28	H4851 - LGiP Ballinger Rd Active Transport Link Community Recreational Assets Recovery Resilience Program H1977 - CRARP - Maroochy Multi-Sports Development K4238 - GRARP - Maroochy Multi-Sports Development K4238 - CRARP - Maroochydore Regional Football K4240 - CRARP - Sugar Bag Eastern Trail Repairs K4243 - CRARP - Parklands Conservation Park Trails Restoration Passenger Transport Accessible Infrastructure Program Minor Infrastructure Program K5519 - Nambour Yandina United Football Club change rooms designs K4113 - Lons-Norrie Job Park, Coolum Upgrades School Transport Infrastructure Program K4380 - STIP - Chancellor State Colege - Columbia Street	Division	07 07 05 02 09 09 10 09 09 09 00 00 03	Buderim Maroochydore Kunda Park Landsborough Caloundra West Bil Bil Bil Bil Yandina Coolum Beach Sippy Downs	September 2023		(\$19) (\$750) (\$277) (\$40) (\$279) (\$279) (\$529) (\$529) (\$530) (\$5590) (\$5590) (\$500) (\$500) (\$233)	\$422 \$73 \$14 \$313 \$17 \$17 \$17 \$17 \$17 \$17 \$17 \$17 \$17 \$17
20 21 22 23 24 25 26 27 28 29 30 31	H4851 - LGIP Ballinger Rd Active Transport Link Community Recreational Assets Recovery Resilience Program H1977 - CRARRP - Maroochy Multi-Sports Development K4238 - CRARP - Maroochydore Regional Football K4240 - CRARRP - Suncoast Hinterland BMX Club K4241 - CRARRP - Sugar Bag Eastern Trail Repairs K4243 - CRARP - Parklands Conservation Park Trails Restoration Passenger Transport Accessible Infrastructure Program Passenger Transport Infrastructure Investment Program K4519 - Nambour Yandina United Football Club change rooms designs K4113 - Lons-Norrie Job Park, Coolum Upgrades School Transport Infrastructure Program K4380 - STIP - Chancellor State College - Columbia Street K4383 - STIP - Buderim Mountain State School Lindsay Road	Division	07 07 05 02 09 09 10 10 09 10 09 10 00 00 00 03 07	Buderim Maroochydore Kunda Park Landsborough Caloundra West Bil Bil Sil Bil Yandina Coolum Beach Sippy Downs Battery Hill Buderim	September 2023	February 2024	(\$19) (\$297) (\$40) (\$217) (\$279) (\$229) (\$229) (\$230) (\$230) (\$250) (\$250) (\$260) (\$260) (\$200) (\$200) (\$253)	\$422 \$73 \$14 \$313 \$17 \$17 \$17 \$17 \$17 \$17 \$17 \$17 \$17 \$17
20 21 22 23 24 25 26 27 28 29 30 31	H4851 - LGIP Ballinger Rd Active Transport Link Community Recreational Assets Recovery Resilience Program H1977 - CRARRP - Maroochy Multi-Sports Development K4238 - CRARP - Maroochydore Regional Football K4240 - CRARRP - Suncoast Hinterland BMX Club K4241 - CRARRP - Sugar Bag Eastern Trail Repairs K4243 - CRARP - Parklands Conservation Park Trails Restoration Passenger Transport Accessible Infrastructure Program Passenger Transport Infrastructure Investment Program K4519 - Nambour Yandina United Football Club change rooms designs K4113 - Lons-Norrie Job Park, Coolum Upgrades School Transport Infrastructure Program K4380 - STIP - Chancellor State College - Columbia Street K4383 - STIP - Buderim Mountain State School Lindsay Road	Division	07 07 05 02 09 09 10 10 09 10 09 10 00 00 00 03 07	Buderim Maroochydore Kunda Park Landsborough Caloundra West Bil Bil Sil Bil Yandina Coolum Beach Sippy Downs Battery Hill Buderim	September 2023	February 2024	(\$19) (\$750) (\$277) (\$40) (\$279) (\$279) (\$529) (\$529) (\$530) (\$5590) (\$5590) (\$500) (\$500) (\$233)	\$428 \$73 \$13 \$44 \$313 \$17 \$575 \$575 \$355 \$355 \$355 \$355 \$355 \$35
20 21 22 23 24 25 26 27 28 29 30 31 32	H4851 - LGIP Ballinger Rd Active Transport Link Community Recreational Assets Recovery Resilience Program H1977 - CRARRP - Maroochy Multi-Sports Development K4238 - CRARRP - Maroochydore Regional Football K4240 - CRARRP - Suncoast Hinterland BMX Club K4243 - CRARRP - Sugar Bag Eastern Trail Repairs K4244 - CRARRP - Parklands Conservation Park Trails Restoration Passenger Transport Accessible Infrastructure Program Passenger Transport Infrastructure Investment Program K3519 - Nambour Yandina United Football Club change rooms designs K4113 - Lions-Norrie Job Park, Coolum Upgrades School Transport Infrastructure Program K4380 - STIP - Chancellor State College - Columbia Street K4384 - STIP - Dearchester Primary School Peachester Transport Infrastructure Development Scheme H4615 - Sippy Downs School Precinct	Division Division Division Division Division Division Division Division Division Division Division Division Division	07 07 05 02 09 09 0 0 0 0 0 0 0 0 0 0 0 0 0 0 0	Buderim Maroochydore Kunda Park Landsborough Caloundra West Bil Bil Si Bil Yandina Coolum Beach Sippy Downs Battery Hill Buderim Peachester	September 2023	February 2024	(\$19) (\$297) (\$40) (\$217) (\$219) (\$229) (\$230) (\$250) (\$250) (\$260) (\$260) (\$20	\$422 \$73 \$13 \$44 \$313 \$10 \$10 \$677 \$577 \$577 \$577 \$577 \$577 \$577 \$577
20 21 22 23 24 25 26 26 27 28 30 31 32 33 34	H4851 - LGIP Ballinger Rd Active Transport Link Community Recreational Assets Recovery Resilience Program H1977 - CRARRP - Maroochydror Regional Football K4243 - CRARRP - Suarocast Hinterland BMX Club K4233 - CRARRP - Suarocast Hinterland BMX Club K4243 - CRARRP - Sugn Egastem Trail Repairs K4244 - CRARRP - Parklands Conservation Park Trails Restoration Passenger Transport Accessible Infrastructure Program Passenger Transport Infrastructure Investment Program K3519 - Nambour Yandina United Football Club change rooms designs K4113 - Lions-Norrie Job Park, Coolum Upgrades School Transport Infrastructure Program K4380 - STIP - Chancellor State College - Columbia Street K4382 - STIP - Currinundi State School Buderim K4383 - STIP - Buderim Mountain State School Lufasy Road K4343 - STIP - Buderim Mountain State School Peachester Transport Infrastructure Development Schome H4615 - Sippy Downs School Precinct H4617 - Mooloolaba School Precinct	Division Div	07 07 05 02 09 09 10 09 09 00 00 00 07 01 01	Buderim Maroochydore Kunda Park Landsborough Caloundra West Bil Bil Silb Bil Yandina Coolum Beach Sippy Downs Battery Hill Buderim Peachester	September 2023	February 2024	(\$19) (\$750) (\$277) (\$40) (\$279) (\$279) (\$252) (\$520) (\$550) (\$550) (\$590) (\$590) (\$590) (\$500) (\$500) (\$205) (\$122) (\$182)	\$428 \$73 \$1 \$42 \$313 \$0 \$0 \$5676 \$3 \$352 \$320 \$352 \$320 \$352 \$320 \$352 \$320 \$352 \$320 \$352 \$320 \$352 \$320 \$352 \$320 \$355 \$355 \$355 \$355 \$355 \$355 \$355 \$35
20 21 22 23 24 25 26 26 27 28 30 31 32 33	H4851 - LGIP Ballinger Rd Active Transport Link Community Recreational Assets Recovery Resilience Program H1977 - CRARRP - Maroochy Multi-Sports Development K4238 - CRARRP - Maroochydore Regional Football K4240 - CRARRP - Suncoast Hinterland BMX Club K4243 - CRARRP - Sugar Bag Eastern Trail Repairs K4244 - CRARRP - Parklands Conservation Park Trails Restoration Passenger Transport Accessible Infrastructure Program Passenger Transport Infrastructure Investment Program K3519 - Nambour Yandina United Football Club change rooms designs K4113 - Lions-Norrie Job Park, Coolum Upgrades School Transport Infrastructure Program K4380 - STIP - Chancellor State College - Columbia Street K4384 - STIP - Dearchester Primary School Peachester Transport Infrastructure Development Scheme H4615 - Sippy Downs School Precinct	Division Div	07 07 05 02 09 09 0 0 0 0 0 0 0 0 0 0 0 0 0 0 0	Buderim Maroochydore Kunda Park Landsborough Caloundra West Bil Bil Si Bil Yandina Coolum Beach Sippy Downs Battery Hill Buderim Peachester	September 2023	February 2024	(\$19) (\$750) (\$277) (\$40) (\$279) (\$52) (\$52) (\$52) (\$530) (\$550) (\$550) (\$550) (\$550) (\$500) (\$253) (\$205) (\$205) (\$205) (\$162) (\$1964) (\$690)	\$58 \$428 \$73 \$1 \$422 \$313 \$0 \$575 \$3 \$575 \$3 \$522 \$320 \$519 \$19 \$529 \$522 \$512 \$512

	Description	Division	Suburb	Estimated Construction Start Month	Construction Completed Month	TOTAL Grant Revenue \$'000	Project Expenditure to date \$'000
	South East Queensland Community Stimulus Program - Agreement end date 30	June 2024				(\$1,602)	\$3,475
37	H1670 - SEQCSP First Avenue Streetscape	Division 04	Maroochydore	February 2024	June 2025	\$0	\$0
38	K1618 - SEQCSP Caloundra Indoor Sports Stadium - Roof Replacement	Division 02	Caloundra	July 2023	December 2023	(\$357)	\$2,527
39	K1647 - SEQCSP Outrigger Park - Public Amenity	Division 04	Minyama			(\$178)	\$30
40	H7863 - SEQCSP Coolum Sports Complex intersection	Division 09	Coolum Beach	September 2023	November 2023	(\$647)	\$664
41	H4602 - SEQCSP Woombye Streetscape Placemaking	Division 05	Woombye	October 2022	April 2024	(\$50)	\$70
42	H4605 - SEQCSP Eumundi Town Centre Placemaking	Division 10	Eumundi	January 2024	June 2024	(\$170)	\$136
43	K1308 - SEQCSP Ocean Street Placemaking Renewal	Division 08	Maroochydore	September 2024	November 2024	(\$200)	\$49
	Qcoast 2100					(\$250)	\$52
44	K4295 - Esplanade Golden Beach Foreshoare Rehabiliation	Division 02	Golden Beach			(\$250)	\$52
45	Recycling and Jobs Fund					(\$22,000)	

2023/24 Financial Year Grant Funding

Project Complete